

G-Chem[™]

Electric Operated Pumps and Systems for Chemical Injection





MJ Systems, LLC Authorized Graco Distributors TX - Off (281) 842-7600 LA - Off (225) 726-7114 www.mjsusa.com • sales@mjsusa.com

PROVEN QUALITY. LEADING TECHNOLOGY.

G-Chem™ DC and AC Operated Pumps and Systems

The G-Chem series pumps are ideal for chemical injection applications. Built from the same quality standards as current Graco chemical injection pumps, the G-Chem pump has the lowest out-of-pocket cost of Graco electric chemical injection pumps, is easy to operate and far exceed the performance of similar pumps of its class. The DC operated pumps are also offered in solar system packages that come with a 100 watt solar panel and the new Harrier[®] EZ controller as the standard product offering.

Ease of serviceability

- Easy access to the pump plunger and packings
- Plunger packings can be replaced in 10 minutes or less
- Three defined stroke adjustment positions

Harrier EZ timer

- Preset built-in low voltage disconnect
- Voltage reading and display
- Prime mode
- Built-in On/Off switch

Robust and simple design

- Adjustable fluid packing lasts longer than non-adjustable seals
- G-Chem pumps are offered with Chromex[™] coated plungers
- SST fluid section/wetted parts
- Proprietary poppet style check valve prevents valve from sticking
- Same high quality drive train used on other Graco chemical injection pumps



Ordering Information

G-Chem [™] DC and AC Series Pumps											
Seals / Plunger Size	1/4"	3/8"	1/2"								
G-Chem Pump, 12 VDC, 1/6 hp, Simplex											
FKM	A23101	A23102	A23103								
HNBR	A23107	A23108	A23109								
G-Chem Pump, 12 VDC, 1/6 hp, Duplex											
FKM	A23151	A23152	A23153								
HNBR	A23157	A23158	A23159								
G-Che	m Pump, 115 VAC	, 1/6 hp, Simplex									
FKM	A23501	A23502	A23503								
HNBR	A23507	A23509									
G-Chem Pump, 115 VAC, 1/6 hp, Duplex											
FKM	A23551	A23552	A23553								
HNBR	A23557	A23558	A23559								

G-Chem[™] Solar Systems

Seals / Plunger Size	1/4"	3/8"	1/2"							
G-Chem System, Simplex, 12 VDC, Harrier EZ, 100W Panel, Plastic Box										
FKM	B17501	B17502	B17503							
HNBR	B17504	B17505	B17506							
G-Chem System, Duplex, 12 VDC, Harrier EZ, 100W Panel, Plastic Box										
FKM	B17551	B17552	B17553							
HNBR	B17554	B17555	B17556							
G-Chem System, Sir	nplex, 12 VDC, Ha	rrier EZ, 100W Pan	el, Metal Box							
FKM	B17601	B17602	B17603							
HNBR	B17604	B17605	B17606							
G-Chem System, Duplex, 12 VDC, Harrier EZ, 100W Panel, Metal Box										
FKM	B17651	B17652	B17653							
HNBR	B17654	B17655	B17656							



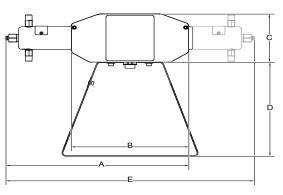


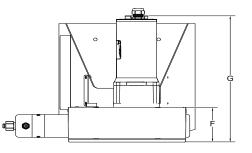
Harrier EZ comes standard with G-Chem Solar System

Technical Data

G-Chem Chemical Injection	on Pump						
	US	Metric					
Maximum fluid working pressure	Varies by model.						
Input Voltage							
CI-12x-xx-x	12	/DC					
CI-1AE-xx-x	115	VAC					
Maximum Input Current							
CI-12x-xx-x	12 A max	@ 12 VDC					
CI-1AE-xx-x	2.0 A @ 110 VA	C Single Phase					
Power Connection	See Manual for Ele	ctrical Connections					
Environmental temperature range, ordinary location	-40° 131°F	-40°– 55°C					
Noise (dBa)							
Maximum sound pressure	<70	dBa					
Inlet/Outlet Sizes							
Fluid inlet size	1/4 in.	npt(m)					
Fluid outlet size	1/4 in. npt(m)						
Materials of Construction							
Pump/Check Valve Seal Material	See Configuration Chart below for materials are UHMWPE and F	or seal material. All other packing PTFE unless otherwise noted.					
Wetted Parts	See Configuration Chart below for plunger material. All other materials are 300 series stainless steel unless otherwise noted.						
Weight							
G-Chem, 1 pump (Simplex)	21.5 lb.	9.7 kg					
G-Chem, 2 pumps (Duplex)	26.0 lb.	11.8 kg					

Dimensions:





1	А	В	C	D	E	F	G
	16.3 in.	8.9 in.	4.5 in.	2.85 in.	11.9 in.	3.3 in.	12.7 in.
	(41.4 cm)	(22.6 cm)	(11.4 cm)	(7.2 cm)	(30.2 cm)	(8.4 cm)	(32.3 cm)

Plunger Size	Max Flow Simplex (GPD)	Max Flow Duplex (GPD)	Max Working Pressure (psi)				
1/4"	8	16	2500				
3/8"	18	36	1500				
1/2"	33	66	800				



Proprietary Drive Train Design



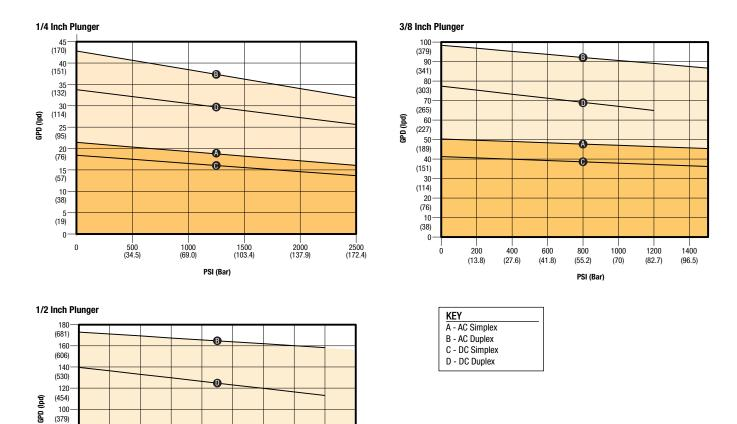
Configuration Number Matrix

Check the identification plate (ID) for the 12-digit Configuration Number of your pump. Use the following matrix to define the components of your pump. *NOTE: Not all combinations are possible.*

Sample Configuration Number: CI-12E-2XF-000-0

Sample conné	juia		line							- <u>u</u>									
																		7	
								★						★					
₩			¥					Side 1					Side 2						
CI		12	2 E 2		2 X		F		0 0		0	0		0					
Chemical Inject	ion	Voltage	Μ	otor	Plung	jer S	ize	Plunger Co	atinę	g Seal Mate	rial	Plunger Siz	e	Plunger Coating	S	eal Material	Qualifier		
Voltage	N	Notor	Plu	inger	r Size Plunger Coating		Seal Material Plu		unger Size Plun		Plunger Coating		al Material	Qualifier					
12 VDC		E	2	1/4'	,	X Chromex		omex	F	FKM	0	None	0	None	0	None	0	None	
24 VDC			3	3/8'	,				G	HNBR	2	1/4"	Х	Chromex	F	FKM			
			5	1/2'	,						3	3/8"			G	HNBR			
											5	1/2"							

Performance Curves



All written and visual data contained in this document are based on the latest product information available at the time of publication. Graco reserves the right to make changes at any time without notice.

©2017 Graco Inc. 3G0050 Rev. B 07/18 Printed in the U.S.A. All other brand names or marks are used for identification purposes and are trademarks of their respective owners.

(379)

80 (303)

60 (227) 40 (151) 20. (76) 0ò

100

(6.9)

200

(13.8)

300

(20.7)

400

(27.6)

500

(34.5)

PSI (Bar)

600)

(41.8)

700

(48.3)

800

(55.2)

900

(62.1)

A

C



MJ Systems, LLC Authorized Graco Distributors TX - Off (281) 842-7600 LA - Off (225) 726-7114 www.mjsusa.com • sales@mjsusa.com

